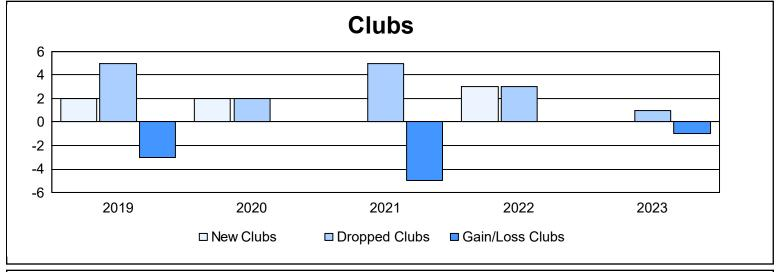
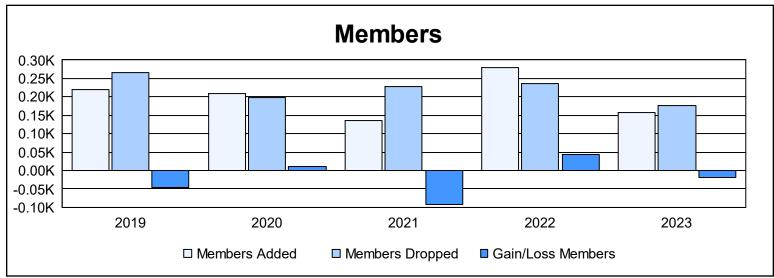
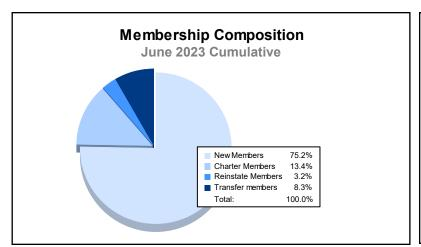
District 118 Y

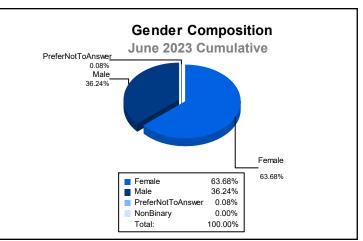
As of June 2023 Cumulative

Year	New Clubs	Dropped Clubs	Gain/ Loss Clubs	New Members	Charter Members	Reinstate Members	Transfer Members	Total Member Added	Total Members Dropped	Gain/ Loss Members
2018-2019	2	5	-3	120	78	5	18	221	267	-46
2019-2020	2	2	0	123	71	6	8	208	198	10
2020-2021	0	5	-5	94	14	4	23	135	228	-93
2021-2022	3	3	0	146	114	2	17	279	236	43
2022-2023	0	1	-1	118	21	5	13	157	176	-19
Average	1	3	-2	120	60	4	16	200	221	-21









MBR0065 Page 2 of 2 5/10/2024 0:27:23PM